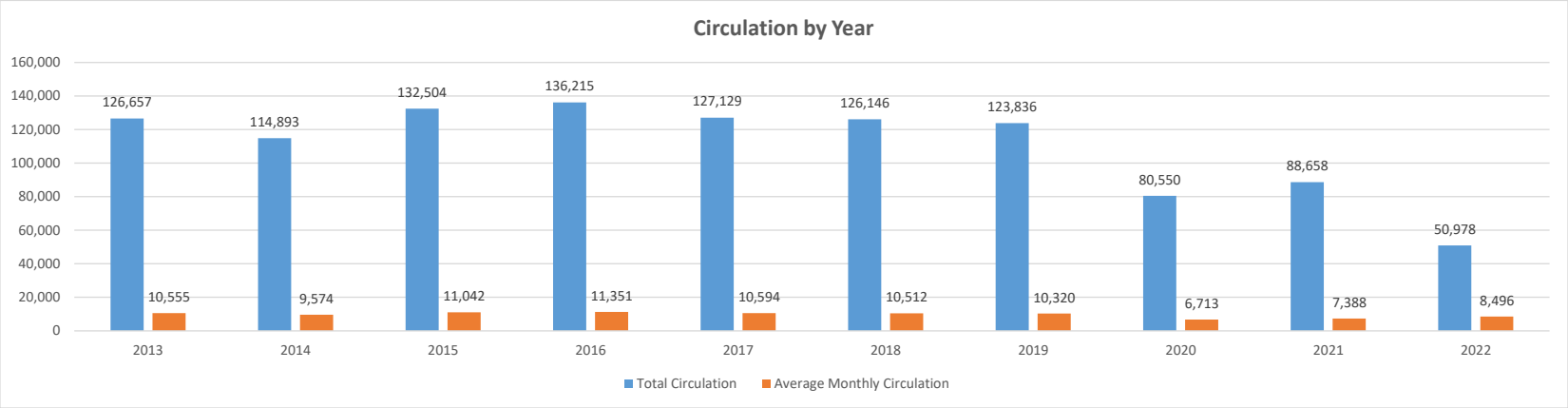
Circulation by Year
160,000
140,000
120,000
100,000
80,000
60,000
40,000
20,000
0
126,657
10,555
114,893
9,574
132,504
11,042
136,215
11,351
127,129
10,594
126,146
10,512
123,836
10,320
80,550
6,713
88,658
7,388
50,978
8,496
2013
2014
2015
2016
2017
2018
2019
2020
2021
2022
Total Circulation
Average Monthly Circulation

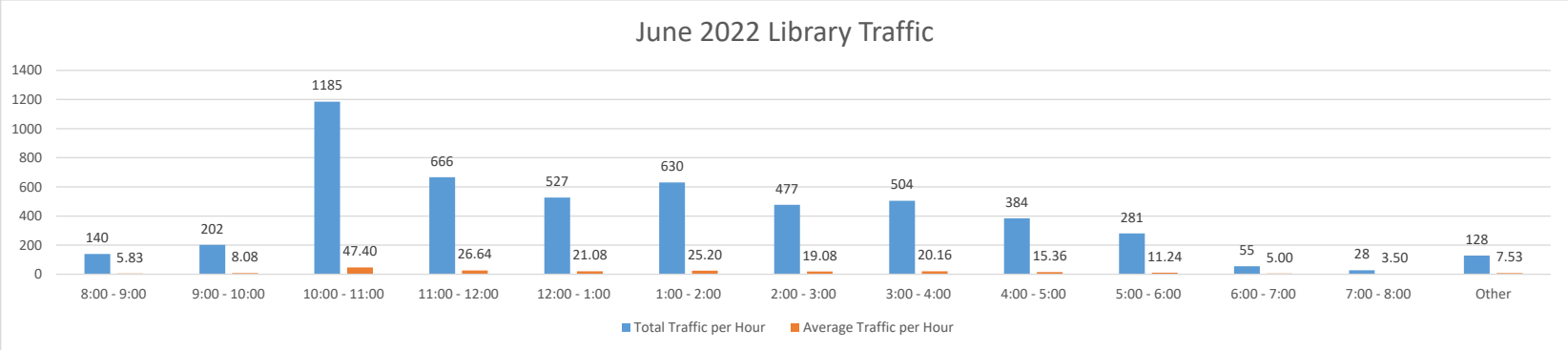
June 2022 Library Traffic
1400
1200
1000
800
600
400
200
0
140
5.83
202
8.08
1185
47.40
666
26.64
527
21.08
630
25.20
477
19.08
504
20.16
384
15.36
281
11.24
55
5.00
28
3.50
128
7.53
8:00 - 9:00
9:00 - 10:00
10:00 - 11:00
11:00 - 12:00
12:00 - 1:00
1:00 - 2:00
2:00 - 3:00
3:00 - 4:00
4:00 - 5:00
5:00 - 6:00
6:00 - 7:00
7:00 - 8:00
Other
Total Traffic per Hour
Average Traffic per Hour

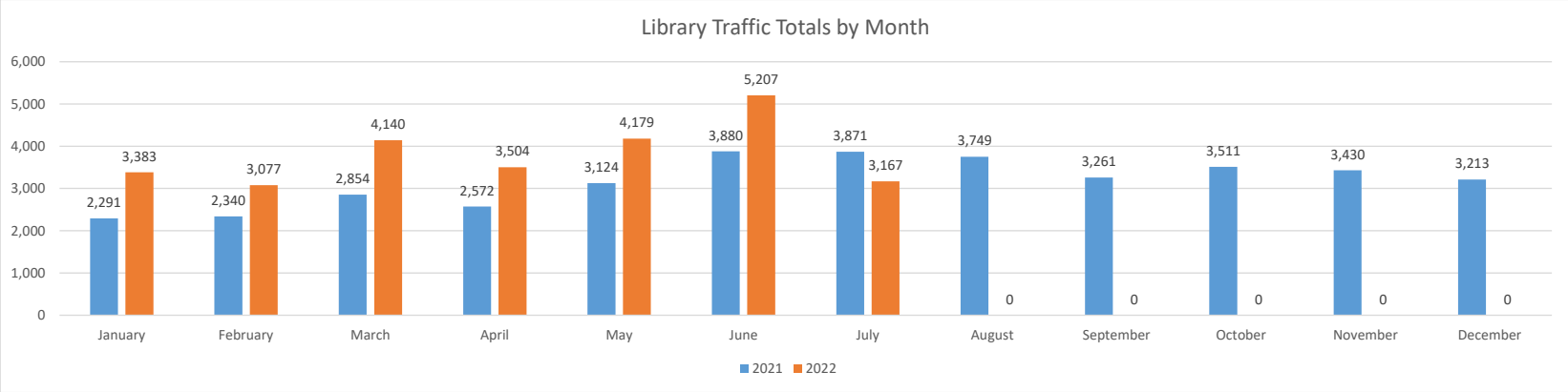
Library Traffic Totals by Month
6,000
5,000
4,000
3,000
2,000
1,000
0
2,291
3,383
2,340
3,077
2,854
4,140
2,572
3,504
3,124
4,179
3,880
5,207
3,871
3,167
3,749
0
3,261
0
3,511
0
3,430
0
3,213
0
January
February
March
April
May
June
July
August
September
October
November
December
2021
2022

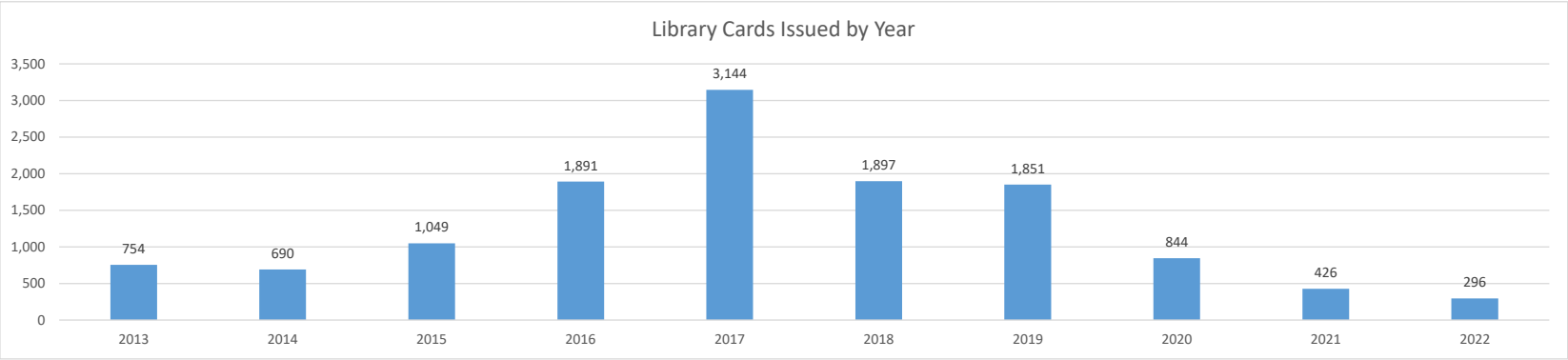
Library Cards Issued by Year
3,500
3,000
2,500
2,000
1,500
1,000
500
0
754
690
1,049
1,891
3,144
1,897
1,851
844
426
296
2013
2014
2015
2016
2017
2018
2019
2020
2021
2022

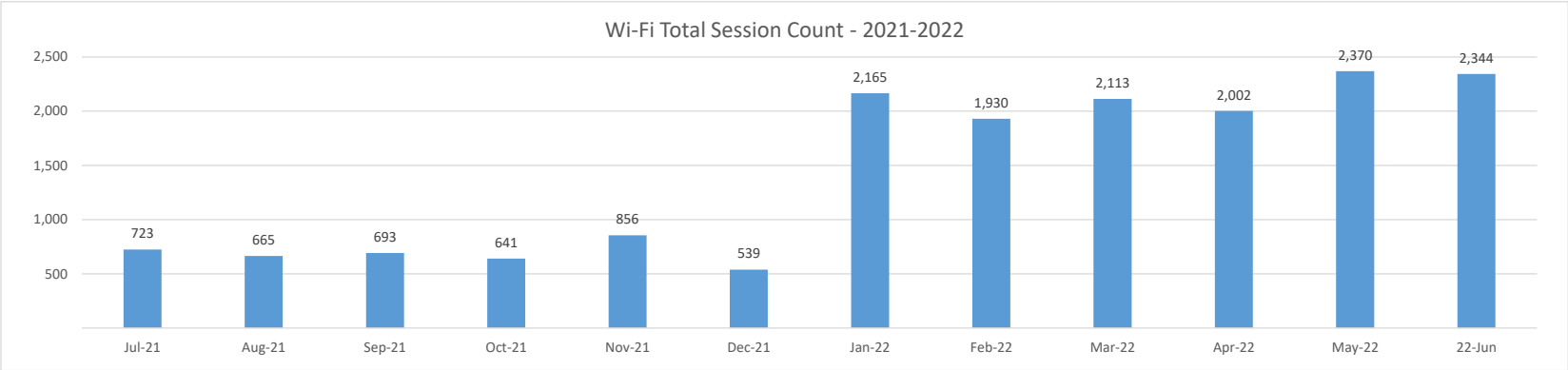
Wi-Fi Total Session Count - 2021-2022
2,500
2,000
1,500
1,000
500
723
665
693
641
856
539
2,165
1,930
2,113
2,002
2,370
2,344
Jul-21
Aug-21
Sep-21
Oct-21
Nov-21
Dec-21
Jan-22
Feb-22
Mar-22
Apr-22
May-22
22-Jun

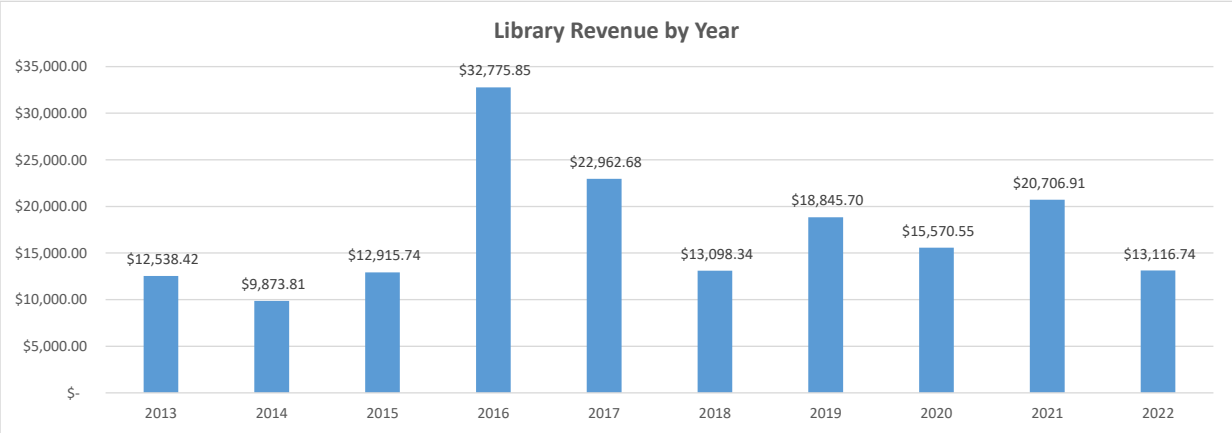
Library Revenue by Year
$35,000.00
$30,000.00
$25,000.00
$20,000.00
$15,000.00
$10,000.00
$5,000.00
$-
$12,538.42
$9,873.81
$12,915.74
$32,775.85
$22,962.68
$13,098.34
$18,845.70
$15,570.55
$20,706.91
$13,116.74
2013
2014
2015
2016
2017
2018
2019
2020
2021
2022

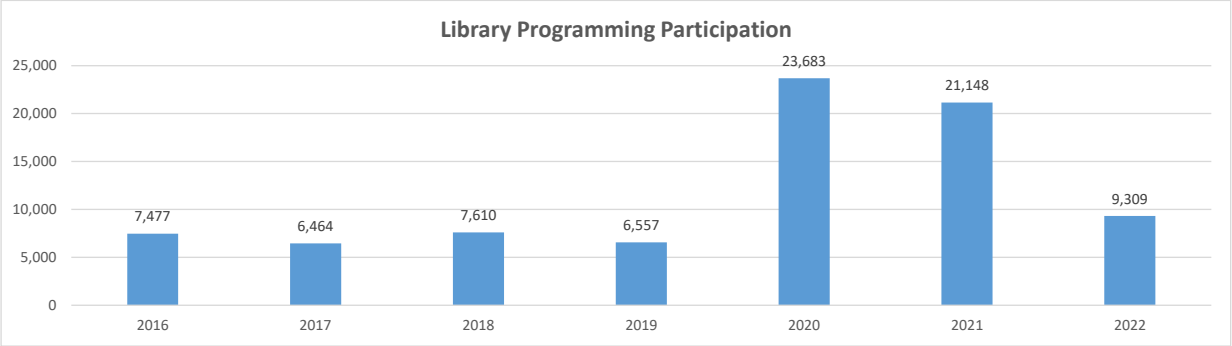
Library Programming Participation
25,000
20,000
15,000
10,000
5,000
0
7,477
6,464
7,610
6,557
23,683
21,148
9,309
2016
2017
2018
2019
2020
2021
2022

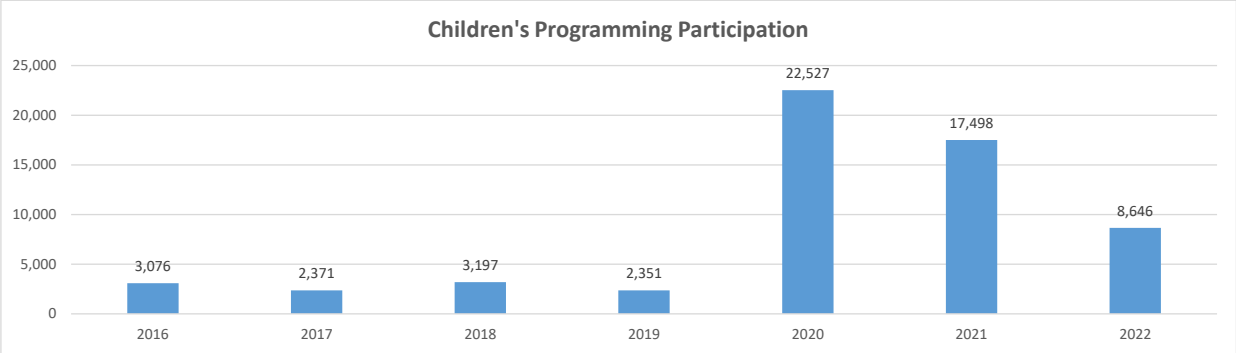
Children's Programming Participation
25,000
20,000
15,000
10,000
5,000
0
3,076
2,371
3,197
2,351
22,527
17,498
8,646
2016
2017
2018
2019
2020
2021
2022

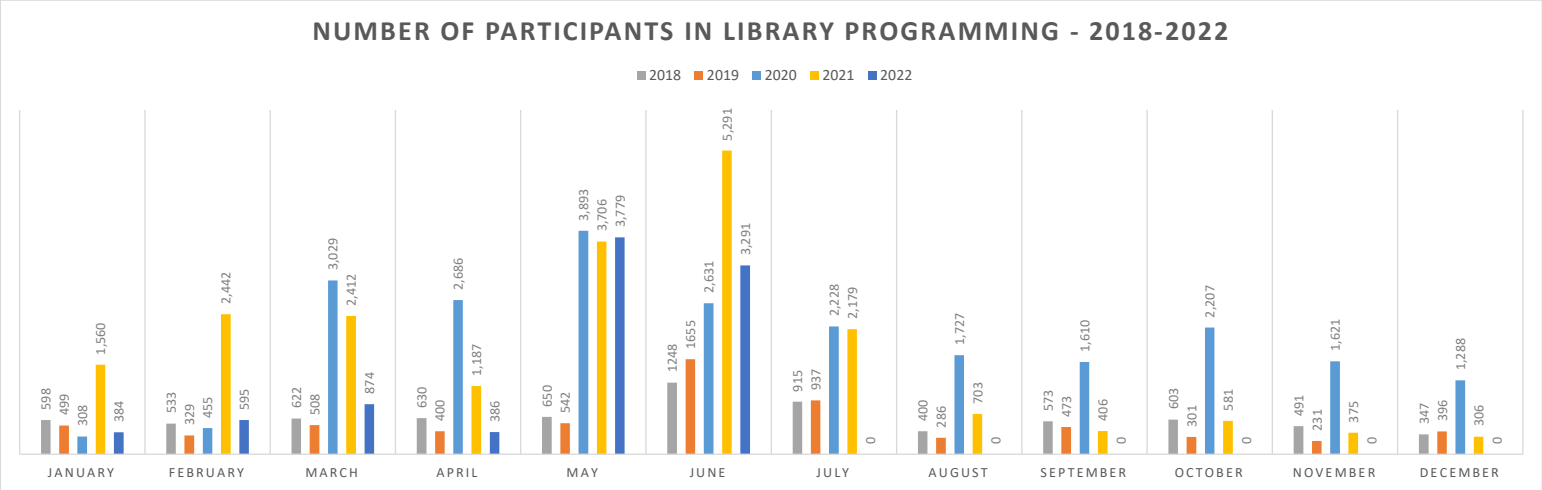
NUMBER OF PARTICIPANTS IN LIBRARY PROGRAMMING - 2018-2022
2018 2019 2020 2021 2022
JANUARY 598 499 308 1,560 384
FEBRUARY 533 329 455 2,442 595
MARCH 622 508 3,029 2,412 874
APRIL 630 400 2,686 1,187 386
MAY 650 542 3,893 3,706 3,779
JUNE 1248 1655 2,631 5,291 3,291
JULY 915 937 2,228 2,179 0
AUGUST 400 286 1,727 703 0
SEPTEMBER 573 473 1,610 406 0
OCTOBER 603 301 2,207 581 0
NOVEMBER 491 231 1,621 375 0
DECEMBER 347 396 1,288 306 0